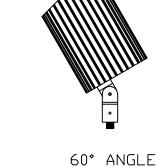

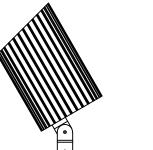


30° ANGLE





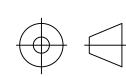






NOTES:

- 1: MATERIAL AT62 EXTRUSION UNLESS OTHERWISE SPECIFIED
- 2: FINISH TBD



ASSEMBLY INSTRUCTIONS

REVISIONS

DESCRIPTION

SET SCREW LOCATION, AND BACK PLATE HOLE LOC.

RELEASE FOR PRODUCTION

22010 D DRAWING UPDATED, BACK PLATE REVISED

17006 C UPDATED FORMAT, AND ADDED ASSEMBLY VIEWS

ECN REV.

Α

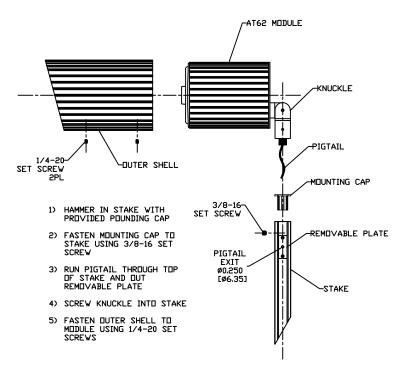
DATE APPROVED

02-14-12

02-20-13

01-17-18

08-20-21



PROPRIETARY INFORMATION THE DESIGNS, INFORMATION, AND JAMES LOUDS PEAKER DATA CONTAINED HEREIN ARE PROPRIETARY AND ARE SUBMITTED AT62 IN CONFIDENCE, AND SHALL NOT BE EXTERNAL DIMENSIONS DISCLOSED, USED OR DUPLICATED P/N: -DISCLOSED, USED OR DUPLICATED P/N: IN WHOLE OR IN PART, FOR ANY PURPOSES WHATSOEVER, WITHOUT THE PRIOR WRITTEN PERMISSION OF JAMES LOUDSPEAKER LLC, 2185 PARK PL, MINDEN, NV 89423. THIS LEGEND SHALL BE MARKED ON ANY REPRODUCTIONS HEREOF IN WHOLE OR IN PART. RECEIPT OF THIS DOCUMENT SHALL BE DEEMED TO BE AN ACCEPTANCE OF THE CONDITIONS SPECIFIED HEREIN.

DISCLOSED, USED OR DUPLICATED P/N:
DWR #: 120214-C00

REVISED BY: M. GARCIA

DRAWN BY: M. PARK

DATE: 02-14-12

APPROVED:

DRAFTING APPROVED:

SCALE:

TOLLERANCES: ANG: ± = .5° FRACT. ± = 1/32

DECIMALS: .XX ± = .01 .XXX ± = .005

R.F. VISION: D SHEET 1 DF 6 CONDITIONS SPECIFIED HEREIN.

REVISION: D SHEET 1 DF 6

"THIRD ANGLE" PROJECTION